

Directed Metal (Oxo) Aliphatic C–H Hydroxylations: Overriding **Substrate Bias**

Marinus A. Bigi, Sean A. Reed, and M. Christina White*

Department of Chemistry, Roger Adams Laboratory, University of Illinois, Urbana, Illinois 61801, United States

Supporting Information

ABSTRACT: The first general strategy for a directing effect on metal (oxo)-promoted C-H hydroxylations is described. Carboxylic acid moieties on the substrate overcome unfavorable electronic, steric, and stereoelectronic biases in C-H hydroxylations catalyzed by the non-heme iron complex Fe(PDP). In a demonstration of the power of this directing

effect, C-H oxidation is diverted away from an electronically favored C-1 H abstraction/rearrangement pathway in the paclitaxel framework to enable installation of C-2 oxidation in the naturally occurring oxidation state and stereoconfiguration.

INTRODUCTION

The search for general and selective C-H oxidations is at the forefront of reaction development in organic chemistry. 1,2 Due to the inertness of C-H bonds to most reaction conditions and the challenge of engendering selectivity among chemically similar entities, however, few methods are capable of targeting unactivated, aliphatic C-H bonds. To address these challenges, chemists have sought to harness the high reactivity of carbene, nitrene, and oxo intermediates using transition-metal catalysts for C–C, C–N, and C–O bond-forming reactions. We recently described a non-heme iron(II) catalyst, Fe(PDP) 1, that effects preparatively useful and predictably site-selective intermolecular aliphatic C-H oxidations of secondary and tertiary sites using H_2O_2 as the terminal oxidant.^{3,4} In the course of these studies, we defined the electronic, steric, and stereoelectronic rules governing site selectivity in C-H oxidations (Figure 1). In brief, the highly electrophilic, sterically encumbered Fe(PDP) oxidant selects for electron-rich, sterically accessible C-H bonds. Additionally, stereoelectronic effects (e.g., hyperconjugative activation, relief of torsional strain, and 1,3-diaxial interactions) can enable selective oxidations when multiple accessible sites are present within a substrate. Finally, these factors are operative under preparatively useful conditions intermolecularly with Fe(PDP) catalysis (1 equiv of substrate) and conspire to furnish ≥50% of mono-oxidized products. We hypothesized that directed C-H oxidations^{5,6} could override these substrate biasing elements, ultimately allowing for orthogonal selectivities to those observed in intermolecular oxidations.

Mechanistic studies on Fe(PDP) and related complexes indicate that C-H hydroxylation proceeds via a highly reactive terminal oxo. Despite long-standing interest in the use of highvalent metal oxos for C-H hydroxylation,⁷ a general approach for directed C-H hydroxylation has not been reported. In contrast, isoelectronic metal carbene and nitrene oxidations are capable of selective intramolecular C-H alkylations⁸ and aminations. 9,10 There are two major requirements for the

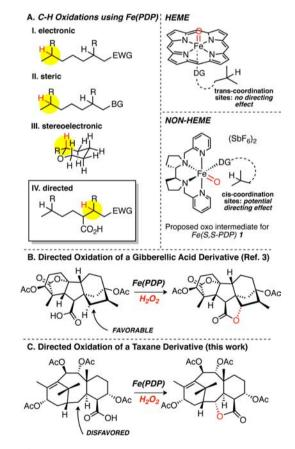


Figure 1.

development of directed reactions with a metal-bound oxo that do not exist for analogous nitrene and carbene metal-bound oxidants: (1) the catalyst must be capable of binding both

Received: February 29, 2012 Published: May 18, 2012

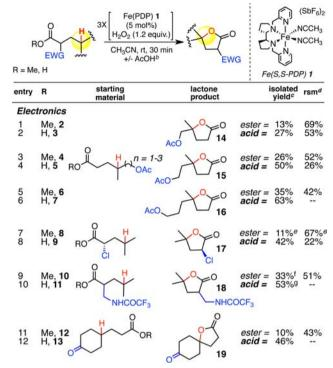
oxidant and substrate simultaneously at proximal coordination sites and (2) the directed reaction must proceed faster than the background, intermolecular reaction. In contrast, metal-bound carbenes or nitrenes are generated directly on the substrate, obviating issues of competing intermolecular reactivity or having multiple proximal coordination sites available on the catalyst.

Regarding the first challenge, we recognized that, unlike metal heme catalysts where the two open coordination sites are situated trans to one another, non-heme iron complexes such as Fe(PDP) feature two open cis coordination sites, potentially allowing the metal to bind both substrate and oxidant in close proximity (Figure 1A). 11,112 We chose to evaluate carboxylic acids as directing groups for Fe(PDP)-catalyzed C-H oxidations because several lines of evidence led us to hypothesize that they were acting as ligands for the Fe(PDP) oxidant. First, acetic acid (AcOH) has been shown to be a critical additive for increasing reactivity in intermolecular C-H oxidations with Fe(PDP).3 Importantly, it has been hypothesized that carboxylic acids exert this effect with non-heme iron complexes through acceleration of oxo formation and thereby provide a theoretical (as of yet unproven) means of outcompeting the intermolecular reaction.¹³ Second, we found that a carboxylic acid moiety enabled a highly siteselective and diastereoselective lactone-forming oxidation of a gibberellic acid derivative, albeit at an electronically and sterically favorable site (Figure 1B).3 Finally, carboxylic acid groups have been shown to divert the usual C-H hydroxylation activity of Fe(PDP) in some cases to mixed hydroxylase/ desaturase activity. 14 Herein, we describe our evaluation of the selectivity rules governing C-H oxidation of carboxylic acidcontaining substrates. Our results demonstrate for the first time that carboxylic acids, in addition to simply controlling site selectivity, are capable of overcoming unfavorable electronic, steric, and stereoelectronic effects within the substrate by way of rendering the oxidation reaction intramolecular. In a powerful demonstration of this effect, a carboxylic acid directing group is used to outcompete an electronically favored intermolecular taxane C-H abstraction-rearrangement reaction, allowing installation of the challenging C-2 oxidation of the taxane class of natural products (Figure 1C). 15 Significantly, the described methodology allows installation of paclitaxel's C-2 oxidation in the correct oxidation state and stereochemical configuration directly from the C-H bond.

RESULTS AND DISCUSSION

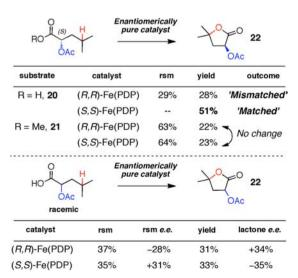
Electronics. We first set out to probe the ability of carboxylate ligation to override electronic effects and direct oxidation to electron-deficient sites. A series of linear methyl esters equipped with an electron-withdrawing acetoxy (OAc) group 1-3 methylene units from a tertiary C-H bond was evaluated (Table 1). Consistent with our previously described selectivity rules, methyl ester 2, with the acetoxy group nearest the site of oxidation, was the least reactive in the series (entry 1). Notably, continuing to add oxidant after the reaction is finished fails to lead to improved yields of lactone product due to catalyst decomposition. ¹⁶ As the electron-withdrawing group (EWG) was shifted away from the tertiary center, the substrate became progressively more reactive (entries 3 and 5). In contrast, analogous carboxylic acid substrates (run under identical conditions, excluding only AcOH additive) were significantly more reactive in all cases examined, providing substantially higher yields of lactone products (entries 2, 4, and

Table 1. Overriding Electronic Effects with Carboxylic Acid Directing Groups^a



^aAll reactions were run using an iterative addition protocol (see refs 3 and 4) in which 5 mol % Fe(PDP) 1 and 1.2 equiv of H_2O_2 were each added three times over the course of 30 min every 10 min for a total of 15 mol % Fe(PDP) 1 and 3.6 equiv of H_2O_2 . If 15 mol % Fe(PDP) 1 and 3.6 equiv of H_2O_2 are added in one portion, then significantly lower yields and conversions are observed. ^bReactions of methyl esters included 3 × 50 mol % AcOH. ^cAverage of two runs at either 0.3 or 0.5 mmol. ^dRecovered unreacted starting material. ^{e1}H NMR yield. ^fThe remainder of the mass balance consists of oxidized products each formed in only trace quantities. ^gIsolated ~20% yield of "double oxidation" products arising from radical abstraction of the desired C—H bond, followed by desaturation/oxidation as outlined in ref 14 (see the Supporting Information).

Table 2. (A, Top) Matched/Mismatched Behavior with a Carboxylic Acid Directing Group and (B, Bottom) Kinetic Resolution with a Carboxylic Acid Directing Group^a



^aAll reactions were run as described in footnote a of Table 1.

Table 3. Overriding Steric and Stereoelectronics with Carboxylic Acid Directing Groups a

^aAll reactions were run as described in footnote *a* of Table 1. ^bReactions of methyl esters included 3 × 50 mol % AcOH. ^cAverage of two runs at either 0.3 or 0.5 mmol. ^dGC yield relative to the standard curve. ^eTwo cycles of Fe(PDP)/H₂O₂.

Figure 2.

6). For example, carboxylic acid 7 furnished lactone product in 63% yield versus 35% for the analogous ester substrate 6 (entries 5 and 6). The same reactivity trend was noted for linear α -chloro and protected β -amino substrates as well as for cyclohexanones 12 and 13 (entries 7–12). Consistent with the carboxylic acid's proposed role as a ligand for the metal, chiral¹⁷ carboxylic acid (S)-20 exhibited matched/mismatched behavior with the chiral Fe(PDP) catalyst while oxidation of methyl ester substrate (S)-21 was insensitive to a change in the catalyst antipode (Table 2A). Morever, when racemic carboxylic acid (\pm)-20 was exposed to the standard reaction conditions, the

chiral Fe(PDP) catalyst promoted kinetic resolution of the starting material, leading to moderate levels of enantioenrichment in both recovered starting material and lactone product (Table 2B).

Sterics. In intermolecular C-H oxidations, sites adjacent to bulky groups are shielded from the sterically hindered Fe(PDP)-bound oxidant. To further probe the intramolecular nature of lactonization, the ability of carboxylate ligation to supersede steric effects was evaluated (Table 3). We have previously shown that axial tertiary C-H sites undergo intermolecular oxidation less readily than equatorial sites with Fe(PDP), an observation we attributed to steric hindrance about the axial C-H bond. Consistent with this, we found that ester 23 (equatorial tertiary C-H) afforded lactone 29 as the major product, whereas ester 25 (axial tertiary C-H) afforded a low yield of lactone 30 (9%) with the major product, ketone 33, arising from oxidation at a less sterically hindered secondary C-H site (entries 1 and 3). In stark contrast, the analogous carboxylic acids 24 and 26 each provided lactone products in ≥50% yield (entries 2 and 4). Significantly, stoichiometric organic oxidant TFDO¹⁸ [methyl(trifluoromethyl)dioxirane] showed no directing effect; similar yields of lactone 30 and ketones 33 and 36 were furnished from both ester 25 and carboxylic acid 26 (Figure 2).

Stereoelectronics. Stereoelectronic effects can also impact site selectivity in oxidations with Fe(PDP). Pyrans 27 and 28 have both secondary and tertiary ethereal C–H sites stereoelectronically activated toward oxidation (Table 3, entries 5 and 6). Using methyl ester 27, approximately equal amounts of oxidation occurred at the two sites, with the tertiary oxidation product 35 resulting from overoxidation of an unstable hemiketal intermediate. In contrast, carboxylic acid-directed oxidation provided the desired lactone 31 as the major product in 58% yield. Collectively, our results strongly support the role of carboxylic acids as ligands for Fe(PDP) and demonstrate that carboxylate ligation can override electronic, steric, and stereoelectronic effects operative in nondirected oxidations.

Mechanism. Aliphatic C–H lactonization under Fe(PDP) catalysis likely proceeds via a mechanism analogous to that of C–H hydroxylation. The reaction of Fe(PDP) with $\rm H_2O_2$ and a carboxylic acid substrate generates an iron oxo carboxylate (I) as the active oxidant (Figure 3A). Intramolecular hydrogen abstraction by I affords a short-lived carbon-centered substrate radical (II) that can furnish lactone product by two potential rebound pathways from metal-bound ligands: carboxylate rebound to form lactone directly or hydroxyl rebound followed by lactonization. Exposure of 18 O-labeled (88% doubly labeled) carboxylic acid 37 led to predominantly singly labeled lactone

Figure 3.

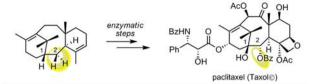
(87% singly labeled, only 8% doubly ¹⁸O-labeled product, Figure 3B). 14 These results suggest that lactonization proceeds via hydroxyl rebound and that carboxylate rebound is, at best, a minor pathway. Interestingly, for intramolecular oxidations with Fe(PDP), the carbon-centered radical II can alternatively undergo desaturation to furnish olefin intermediates. 19 Further oxidation of these intermediates typically affords 10-20% yields of "double oxidation" products (e.g., hydroxylactones), which often account for much of the remaining mass balance (Figure 3A, also Table 1, entry 10). Notably, we have never observed products of desaturation originating from secondary C-H bonds that would proceed via less stable secondary carboncentered radicals. For example, although only differing in the degree of substitution at the reactive carbon, tertiary substrate 38 provides both lactone 39 and double oxidation product 40^{14} while secondary substrate 41 only provides lactone 42 and ketoacid 43 (Figure 4).

Figure 4.

Case Study: Site-Selective Oxidation of Taxane. C–H activation represents a powerful tool for generating molecular diversity from hydrocarbon frameworks; for example, the anticancer drug paclitaxel is synthesized in nature through the action of a series of highly selective enzymatic P450-mediated C–H oxidations (Figure 5A). Pursuant to our goal of synthesizing biologically active compounds via C–H oxidation and aiding the elucidation of biosynthetic pathways using catalyst 1, we sought to explore novel site-selective oxidations of the taxane framework.

Despite its critical role in the bioactivity of paclitaxel, 20 installation of oxygen at C-2 via direct C-H oxidation has only been accomplished using the natural P450 taxoid hydroxylase.²¹ Density functional theory (DFT) calculations on the energyminimized structure of 46 revealed that the C-1 hydrogen was the most electron rich C-H bond and thereby the most likely to be abstracted intermolecularly by the electrophilic Fe(PDP) oxo (Figure 5). We hypothesized that an adjacent C-20 carboxylic acid directing group could redirect oxidation from C-1 to form the C-O bond at C-2. Encouragingly, our model predicted that the rigid taxane core would position the carboxylic acid in close proximity to the α -H, which would lead to the desired, natural stereochemistry (see the Supporting Information). Moreover, while the β -H on C-2 was shown to be sterically shielded by the methyl groups at C-8 and C-15, the α -H was relatively accessible.

Consistent with these predictions and our previous results on an analogous taxane structure, ¹⁴ intermolecular oxidation of A. Biosynthesis of Taxol: oxidative tailoring of a hydrocarbon core



B. Non-directed: C-H abstraction at C1/rearrangement/OH rebound

C. Directed oxidation leads to the C2 lactone as the major product



Figure 5.

methyl ester (+)-44 with Fe(PDP) 1 led to C-H abstraction at C-1 followed by skeletal rearrangement and oxidation to furnish nortaxane (-)-45 (Figure 5B). Notably, no desired C-2 lactone product was observed. In contrast, when carboxylic acidcontaining taxane (+)-46 was subjected to standard oxidation conditions with (S,S)-Fe(PDP) 1, the major product was the lactone arising from diastereoselective hydroxylation at the α hydrogen of C-2 ((+)-47, 49% yield, Figure 5C). Furthermore, the C-2 oxidation was introduced at the correct oxidation state and with the correct stereoconfiguration. Once again, the interaction of a chiral substrate with the chiral iron catalyst was observed to afford matched/mismatched selectivities in C-H oxidation: the use of the other catalyst antipode, (R,R)-Fe(PDP) 1, gave reduced yields of (+)-47 (25%) and complex mixtures of oxidized products. For the first time a small molecule catalyst has demonstrated the capacity to directly install the C-2 hydroxyl group on a taxane. This represents a very rare example of site-selective functionalization in a complex molecule setting, and our results have extraordinary potential to streamline syntheses and derivatizations of this medicinally important class of molecules. 3,4,22

CONCLUSION

In summary, by acting as ligands for the metal, carboxylic acids can overcome a range of substrate biases (electronic, steric, and stereoelectronic) in C–H oxidations mediated by the nonheme iron complex Fe(PDP) 1. Notably, while directed C–H alkylations and aminations via metal carbenes and nitrenes have been demonstrated to control site selectivity, our report represents a rare example of a directing group effect that can override substrate bias.

■ EXPERIMENTAL PROCEDURES

General Procedure for the C–H Lactonization Reaction of Carboxylic Acids. Into a 40 mL borosilicate vial was added hydrocarbon substrate (0.5 mmol, 1.0 equiv), followed by 5 mol % Fe(PDP) catalyst 1 (23.3 mg, 0.025 mmol, 0.05 equiv), 0.75 mL of CH₃CN, and a magnetic stir bar. While the resulting deep red solution was stirred, a solution of $\rm H_2O_2$ (50 wt % in $\rm H_2O$, 34.6 $\mu\rm L$, 0.60 mmol, 1.2 equiv) in 4.5 mL of CH₃CN was added over a period of 1 min

(dropwise addition for 45 s, followed by streamwise addition for 15 s), generating a clear, amber brown solution. Stirring was continued for 10 min at ambient temperature, and a solution of 5 mol % 1 (23.3 mg, 0.025 mmol, 0.05 equiv) in 0.5 mL of CH₃CN was added in one burst. A second solution of H_2O_2 (50 wt % in H_2O , 34.6 μ L, 0.60 mmol, 1.2 equiv) in 4.5 mL of CH₃CN was added as before, and stirring was continued for 10 min. Following this stirring period, a second solution of 5 mol % 1 (23.3 mg, 0.025 mmol, 0.05 equiv) in 0.5 mL of CH₃CN was added in one burst, followed by a third solution of H_2O_2 (50 wt % in H_2O , 34.6 μ L, 0.60 mmol, 1.2 equiv) in 4.5 mL of CH₃CN. The reaction was stirred for a final 10 min and was analyzed by thin-layer chromatography. The crude reaction mixture was concentrated in vacuo and purified by flash chromatography using EtOAc/hexanes mixtures.

ASSOCIATED CONTENT

S Supporting Information

Experimental procedures and characterization of compounds. This material is available free of charge via the Internet at http://pubs.acs.org.

AUTHOR INFORMATION

Corresponding Author

white@scs.uiuc.edu

Notes

The authors declare no competing financial interest.

ACKNOWLEDGMENTS

M.C.W. is grateful to Pfizer and Bristol-Myers Squibb for financial support. M.A.B. is supported by an Illinois Distinguished Fellowship (2007–2010) and a Harold R. Snyder Fellowship (2010–2011). S.A.R.'s studies into the streamlining of natural product synthesis are supported by the National Science Foundation under the Center for Chemical Innovation in Stereoselective C–H Functionalization (Grant CHE-0943980) and by an Ullyot Graduate Fellowship (2009–2010). J. Guerra and R. M. Williams are thanked for providing the (+)-taxusin. We thank Mr. P. Gormisky for checking the experimental procedure in Table 3, entry 6.

■ REFERENCES

- (1) (a) Crabtree, R. H. J. Chem. Soc., Dalton Trans. 2001, 2437. (b) Labinger, J. A.; Bercaw, J. E. Nature 2002, 417, 507. (c) Dick, A. R.; Sanford, M. S. Tetrahedron 2006, 62, 2439. (d) Giri, R.; Shi, B.-F.; Engle, K. M.; Maugel, N.; Yu, J.-Q. Chem. Soc. Rev. 2009, 38, 3242. (d) White, M. C. Science 2012, 335, 807.
- (2) For discussions on the strategic use of C—H oxidation in synthesis, see: (a) Fraunhoffer, K. J; Bachovchin, D. A.; White, M. C. Org. Lett. 2005, 7, 223. (b) Covell, D. J.; Vermeulen, N. A.; Labenz, N. A.; White, M. C. Angew. Chem., Int. Ed. 2006, 45, 8217. (c) Stang, E. M.; White, M. C. Nat. Chem. 2009, 1, 547. (d) Davies, H. M. L. Nat. Chem. 2009, 1, 519. (e) Newhouse, T.; Baran, P. S.; Hoffmann, R. W. Chem. Soc. Rev. 2009, 38, 3010. (f) McMurray, L.; O'Hara, F.; Gaunt, M. J. Chem. Soc. Rev. 2011, 40, 1885. (g) Vermeulen, N. A.; Delcamp, J. H.; White, M. C. J. Am. Chem. Soc. 2010, 132, 11323. (h) Godula, K.; Sames, D. Science 2006, 312, 67. (i) Hoffmann, R. W. Elements of Synthesis Planning; Springer: Heidelberg, Germany, 2009.
- (3) Chen, M. S.; White, M. C. Science 2007, 318, 783.
- (4) Chen, M. S.; White, M. C. Science 2010, 327, 566.
- (5) For some examples of directed, catalytic C—H oxidations proceeding via organometallic intermediates, see: (a) Jones, W. D.; Kosar, W. P. J. Am. Chem. Soc. 1986, 108, 5640. (b) Murai, S.; Kakiuchi, F.; Sekine, S.; Tanaka, Y.; Kamatani, A.; Sonoda, M.; Chatani, N. Nature 1993, 366, 529. (c) Kakiuchi, F.; Yamamoto, Y.; Chatani, N.; Murai, S. Chem. Lett. 1995, 681. (d) Trost, B. M.; Imi, K.; Davies, I. W. J. Am. Chem. Soc. 1995, 117, 5371. (e) Desai, L. V.; Hull,

- K. L.; Sanford, M. S. J. Am. Chem. Soc. 2004, 126, 9542. (f) Giri, R.; Chen, X.; Yu, J.-Q. Angew. Chem., Int. Ed. 2005, 44, 2112. (g) Giri, R.; Maugel, N.; Li, J.-J.; Wang, D.-H.; Breazzano, S. P.; Saunders, L. B.; Yu, J.-Q. J. Am. Chem. Soc. 2007, 129, 3510. (h) Zaitsev, V. G.; Shabashov, D.; Daugulis, O. J. Am. Chem. Soc. 2005, 127, 13154. (i) Thalji, R. K.; Ahrendt, K. A.; Bergman, R. G.; Ellman, J. A. J. Am. Chem. Soc. 2001, 123, 9692. (j) Campeau, L.-C.; Rousseaux, S.; Fagnou, K. J. Am. Chem. Soc. 2005, 127, 18020. (k) Phipps, R. J.; Gaunt, M. J. Science 2009, 323, 1593. (l) Wang, C.; Piel, I.; Glorius, F. J. Am. Chem. Soc. 2009, 131, 4194.
- (6) For some examples of directed free radical C—H oxidations, see: (a) Barton, D. H. R.; Beaton, J. M.; Geller, L. E.; Pechet, M. M. J. Am. Chem. Soc. 1961, 83, 4076. (b) Barton, D. H. R.; Budhiraja, R. P.; McGhie, J. F. J. Chem. Soc. C 1969, 336. (c) Walling, C.; Padwa, A. J. Am. Chem. Soc. 1961, 83, 2207. (d) Walling, C.; Padwa, A. J. Am. Chem. Soc. 1963, 85, 1597. (e) Dorta, R. L.; Francisco, C. G.; Freire, R.; Suarez, E. Tetrahedron Lett. 1988, 29, 5429. (f) Martin, A.; Perez-Martin, I.; Suarez, E. Org. Lett. 2005, 7, 2027. (g) Shenvi, R. A.; Guerrero, C. A.; Shi, J.; Li, C.-C.; Baran, P. S. J. Am. Chem. Soc. 2008, 130.
- (7) (a) Ortiz de Montellano, P. R., Ed. Cytochrome P450: Structure, Mechanism, and Biochemistry, 3rd ed.; Plenum: New York, 2005. (b) Groves, J. T.; Nemo, T. E.; Myers, R. S. J. Am. Chem. Soc. 1979, 101, 1032. (c) Collman, J. P.; Tanaka, H.; Hembre, R. T.; Brauman, J. I. J. Am. Chem. Soc. 1990, 112, 3689. (d) Kim, C.; Chen, K.; Kim, J.; Que, L., Jr. J. Am. Chem. Soc. 1997, 119, 5964. (e) Okuno, T.; Ito, S.; Ohba, S.; Nishida, Y. J. Chem. Soc., Dalton Trans. 1997, 3547. (f) Lim, M. H.; Lee, Y. J.; Goh, Y. M.; Nam, W.; Kim, C. Bull. Chem. Soc. Jpn. 1999, 72, 707.
- (8) Rhodium carbene C—H alkylations: (a) Doyle, M. P.; Duffy, R.; Ratnikov, M.; Zhou, L. Chem. Rev. 2010, 110, 704. (b) Davies, H. M. L.; Beckwith, R. E. J. Chem. Rev. 2003, 103, 2861. (c) Taber, D. F. In Comprehensive Organic Synthesis: Selectivity Strategy and Efficiency in Modern Organic Chemistry; Pattenden, G., Ed.; Pergamon: Oxford, U.K., 1991; Vol. 3, p 1045.
- (9) Metal nitrene C—H aminations: (a) Espino, C. G.; Du Bois, J. Rhodium(II)-Catalyzed Oxidative Amination. In *Modern Rhodium-Catalyzed Organic Reactions*; Evans, P. A., Ed.; Wiley-VCH: Weinheim, Germany, 2005; p 379. (b) Collet, F.; Dodd, R. H.; Dauban, P. *Chem. Commun.* 209, 5061. (c) Müller, P.; Fruit, C. *Chem. Rev.* 2003, 103, 2905. (d) Huard, K.; Lebel, H. *Chem.—Eur. J.* 2008, 14, 6222. (e) Yu, X.-Q.; Huang, J.-S.; Zhou, X.-G.; Che, C.-M. *Org. Lett.* 2000, 2, 2233. (10) For an example of a preparatively useful iron—nitrene C—H amination: Paradine, S. M.; White, M. C. *J. Am. Chem. Soc.* 2012, 134, 2036.
- (11) The few reported approaches using metal heme complexes have relied upon appending intricate molecular recognition elements to the ligand framework and the substrate, leading to highly selective, but nongeneral reactions: (a) Breslow, R.; Zhang, X.; Huang, Y. J. Am. Chem. Soc. 1997, 119, 4535. (b) Yang, J.; Gabriele, B.; Belvedere, S.; Huang, Y.; Breslow, R. J. Org. Chem. 2002, 67, 5057.
- (12) For an elegant example using a carboxylic acid directing group to coordinate to the ligand of a non-heme Mn complex, see: Das, S.; Incarvito, C. D.; Crabtree, R. H.; Brudvig, G. W. *Science* **2006**, *312*, 1941.
- (13) (a) White, M. C.; Doyle, A. G.; Jacobsen, E. N. J. Am. Chem. Soc. 2001, 123, 7194. (b) Mas-Ballesté, R.; Que, L., Jr. J. Am. Chem. Soc. 2007, 129, 15964. (c) For stoichiometric use of a non-heme iron complex to convert benzoic acid to salicylic acid, see: Makhlynets, O. V.; Das, P.; Taktak, S.; Flook, M.; Mas-Ballesté, R.; Rybak-Akimova, E. V.; Que, L., Jr. Chem.—Eur. J. 2009, 15, 13171 and references therein. (14) Bigi, M. A.; Reed, S. A.; White, M. C. Nat. Chem. 2011, 3, 218.
- (14) Bigi, M. A.; Reed, S. A.; White, M. C. Nat. Chem. 2011, 3, 218.
 (15) (a) Kaspera, R.; Croteau, R. Phytochem. Rev. 2006, 5, 433.
 (b) Guerra-Bubb, J.; Croteau, R.; Williams, R. M. Nat. Prod. Rep. 2012, 29, 683.
- (16) Catalyst decomposition becomes prohibitive after the third "cycle" of catalyst and oxidant addition (see general procedure for the reaction conditions): Vermeulen, N. A.; Chen, M. S.; White, M. C. *Tetrahedron* **2009**, *65*, 3078.

- (17) The word "chiral" in this paper refers to chiral, nonracemic substrates and catalysts.
- (18) Curci, R.; D'Accolti, L.; Fusco, C. Acc. Chem. Res. 2006, 39, 1.
- (19) This desaturation pathway has never been observed for intermolecular C—H hydroxylation (see ref 14).
- (20) Chen, S.-H.; Wei, J.-M.; Farina, V. Tetrahedron Lett. 1993, 34, 3205.
- (21) Chau, M.; Croteau, R. Arch. Biochem. Biophys. 2004, 427, 48.
- (22) (a) Lewis, C. A.; Miller, S. J. Angew. Chem., Int. Ed. 2006, 45, 5616. (b) Wender, P. A.; Hilinski, M. K.; Mayweg, A. V. W. Org. Lett. 2005, 7, 79. (c) Pathak, T. P.; Miller, S. J. J. Am. Chem. Soc. 2012, 134, 6120.